# LG NeON®2 Black

#### LG340N1K-L5



60

# 340W

The LG NeON® 2 is LG's best selling solar module and one of the most powerful and versatile modules on the market today. Featuring LG's Cello Technology<sup>™</sup>, the LG NeON<sup>®</sup> 2 L5 provides 3% more power output than our V5 models. The cells are designed to appear all-black at a distance, and the performance warranty quarantees 90.1% of labeled power output at 25 years.











#### **Features**



#### **Enhanced Performance Warranty**

LG NeON® 2 Black has an enhanced performance warranty. After 25 years, LG NeON® 2 Black is guaranteed at least 90.08% of initial performance.



### 25-Year Limited Product Warranty

The NeON® 2 Black is covered by a 25-year limited product warranty. In addition, up to \$450 of labor costs will be covered in the rare case that a module needs to be repaired or replaced.



#### Solid Performance on Hot Days

LG NeON® 2 Black performs well on hot days due to its low temperature coefficient.



#### **Roof Aesthetics**

LG NeON® 2 Black has been designed with aesthetics in mind using thinner wires that appear all black at a distance.

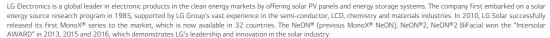


#### Bifacial Energy Yield

LG NeON® 2 modules use a highly efficient bifacial solar cell, "NeON" applied Cello technology for better energy production than standard monofacial PV module.

# When you go solar, ask for the brand you can trust: LG Solar

#### About LG Electronics USA, Inc.







#### LG340N1K-L5

#### **General Data**

Cell Properties (Material/Type)	Monocrystalline/N-type
Cell Maker	LG
Cell Configuration	60 Cells (6 x 10)
Number of Busbars	12EA
Module Dimensions (L x W x H)	1,700mm x 1,016mm x 40 mm
Weight	18.0 kg
Glass (Material)	2.8mm/Tempered Glass with High Transmission Anti-Reflective Coating
Backsheet (Color)	Black
Frame (Material)	Anodized Aluminium
Junction Box (Protection Degree)	IP 68 with 3 Bypass Diodes
Cables (Length)	1,000mm x 2EA
Connector (Type/Maker)	MC 4/MC

#### Certifications and Warranty

Certifications         IEC 61215-1/-1-1/2:2016, IEC 61730-1/2:2016           ISO 9001, ISO 14001, ISO 50001           OHSAS 18001, UL 1703           Salt Mist Corrosion Test         IEC 61701:2012 Severity 6           Ammonia Corrosion Test         IEC 62716:2013           Hail Test         25mm (1") diameter at 23 m/s (52 mph)           Module Fire Performance         Type 2 (UL 1703)           Fire Rating         Class C (UL 790, ULC/ORD C 1703)           Solar Module Product Warranty         25 Year Limited           Solar Module Output Warranty         Linear Warranty*	certifications and warrancy		
OHSAS 18001, UL 1703	Certifications	IEC 61215-1/-1-1/2:2016, IEC 61730-1/2:2016	
Salt Mist Corrosion Test         IEC 61701:2012 Severity 6           Ammonia Corrosion Test         IEC 62716:2013           Hail Test         25mm (1") diameter at 23 m/s (52 mph)           Module Fire Performance         Type 2 (UL 1703)           Fire Rating         Class C (UL 790, ULC/ORD C 1703)           Solar Module Product Warranty         25 Year Limited		ISO 9001, ISO 14001, ISO 50001	
Ammonia Corrosion Test         IEC 62716:2013           Hail Test         25mm (1") diameter at 23 m/s (52 mph)           Module Fire Performance         Type 2 (UL 1703)           Fire Rating         Class C (UL 790, ULC/ORD C 1703)           Solar Module Product Warranty         25 Year Limited		OHSAS 18001, UL 1703	
Hail Test         25mm (1") diameter at 23 m/s (52 mph)           Module Fire Performance         Type 2 (UL 1703)           Fire Rating         Class C (UL 790, ULC/ORD C 1703)           Solar Module Product Warranty         25 Year Limited	Salt Mist Corrosion Test	IEC 61701:2012 Severity 6	
Module Fire Performance Type 2 (UL 1703) Fire Rating Class C (UL 790, ULC/ORD C 1703) Solar Module Product Warranty 25 Year Limited	Ammonia Corrosion Test	IEC 62716:2013	
Fire Rating Class C (UL 790, ULC/ORD C 1703)  Solar Module Product Warranty 25 Year Limited	Hail Test	25mm (1") diameter at 23 m/s (52 mph)	
Solar Module Product Warranty 25 Year Limited	Module Fire Performance	Type 2 (UL 1703)	
•	Fire Rating	Class C (UL 790, ULC/ORD C 1703)	
Solar Module Output Warranty Linear Warranty*	Solar Module Product Warranty	25 Year Limited	
	Solar Module Output Warranty	Linear Warranty*	

<sup>\*</sup>Improved: 1st year 98%, from 2-24th year: 0.33%/year down, 90.1% at year 25

#### **Temperature Characteristics**

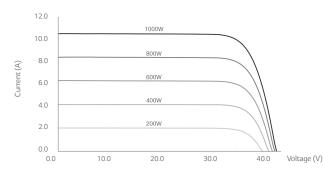
NMOT*	[°C]	42 ± 3
Pmax	[%/°C]	-0.35
Voc	[%/°C]	-0.26
Isc	[%/°C]	0.03

<sup>\*</sup>NMOT (Nominal Module Operating Temperature): Irradiance 800 W/m², Ambient temperature 20°C, Wind speed 1 m/s, Spectrum AM 1.5

#### **Electrical Properties (NMOT)**

Model		LG340N1K-L5
Maximum Power (Pmax)	[W]	255
MPP Voltage (Vmpp)	[V]	32.8
MPP Current (Impp)	[A]	7.78
Open Circuit Voltage (Voc)	[V]	38.8
Short Circuit Current (Isc)	[A]	8.32

#### **I-V Curves**



## Electrical Properties (STC\*)

Model		LG340N1K-L5
Maximum Power (Pmax)	[W]	340
MPP Voltage (Vmpp)	[V]	34.9
MPP Current (Impp)	[A]	9.75
Open Circuit Voltage (Voc ± 5%)	[V]	41.2
Short Circuit Current (Isc ±5%)	[A]	10.35
Module Efficiency	[%]	19.7
Power Tolerance	[%]	0~+3

<sup>\*</sup>STC (Standard Test Condition): Irradiance 1000 W/m², cell temperature 25°C, AM 1.5

#### **Operating Conditions**

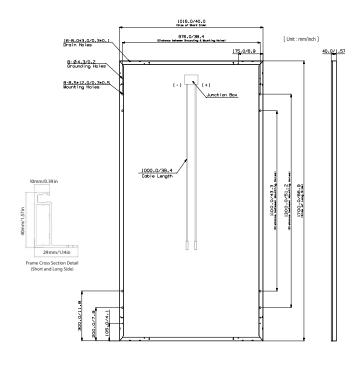
Operating Temperature	[°C]	-40 ~+90
Maximum System Voltage	[V]	1,000
Maximum Series Fuse Rating	[A]	20
Mechanical Test Load (Front)	[Pa/psf]	5,400/113
Mechanical Test Load (Rear)	[Pa/psf]	4,000/84

<sup>\*</sup>Based on IEC 61215-2: 2016 (Test Load = Design Load x Safety Factor (1.5)) \*\*Mechanical Test Loads 6,000Pa/5,400Pa based on IEC 61215:2005

#### **Packaging Configuration**

Number of Modules per Pallet	[EA]	25
Number of Modules per 40' Container	[EA]	650
Number of Modules per 53' Container	[EA]	850
Packaging Box Dimensions (L x W x H)	[mm]	1750 x 1,120 x 1,221
Packaging Box Dimensions (L x W x H)	[in]	69 x 44.25 x 48.25
Packaging Box Gross Weight	[kg]	485
Packaging Box Gross Weight	[lb]	1,070

#### Dimensions (mm/inch)



Product specifications are subject to change without notice.

<sup>\*\*</sup>Measurement Tolerence of Pmax: ± 3%